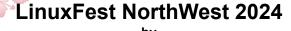
Open Source * Shirts

How Do You Open Source A Shirt?



Troy Dawson

Founder / Lead Designer at Casual Penguins





40 Years Old


30 Years Old




20 Years Old













Red Hat Enterprise Linux



Creative Commons Attributions



Creative Commons Attributions






































(Hold up purple shirt(s))

Creative Commons Attributions

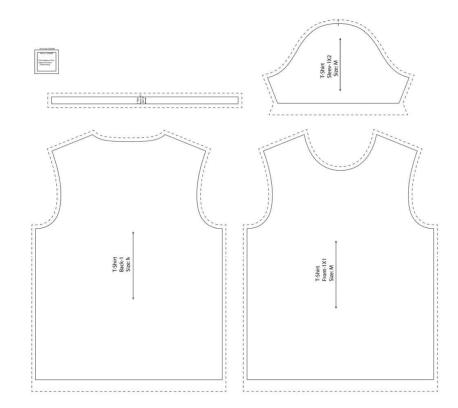






Designs vs Patterns





Clothing Pattern Software \$\$\$\$\$

And is Proprietary *


Open Source Desktop Software





Reasonably Priced Desktop Software



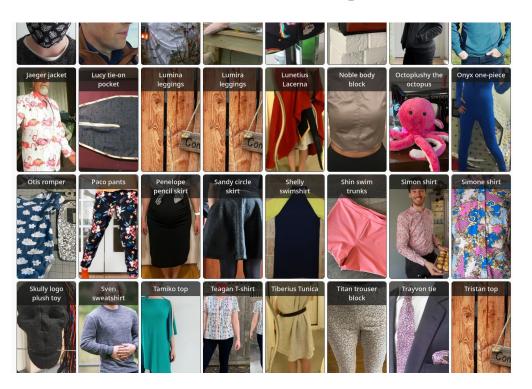


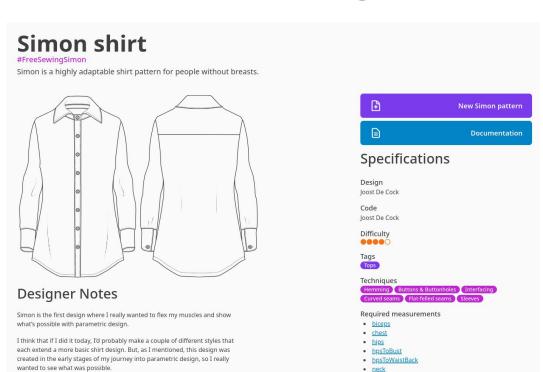
Open Source Pattern Service

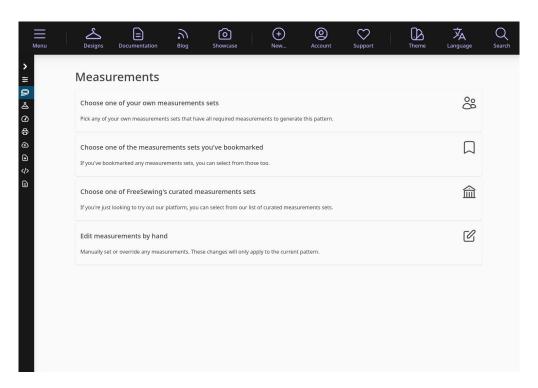


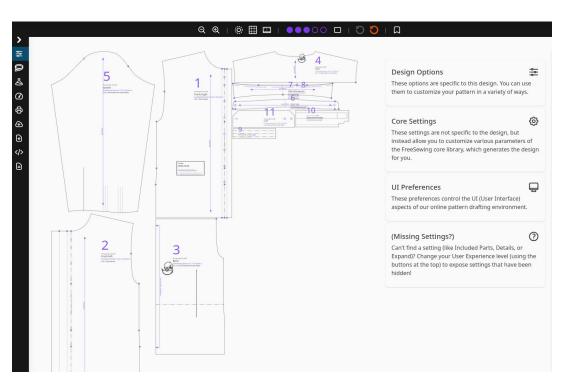
Free Sewing
Free Bespoke Sewing Patterns
freesewing.org

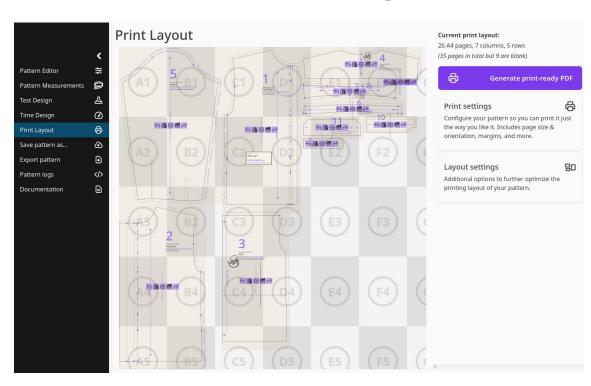
FreeSewing





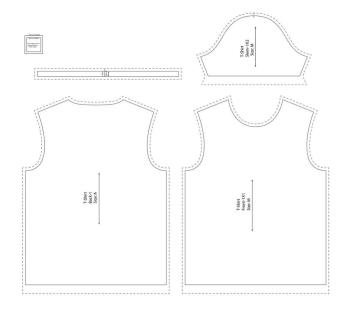




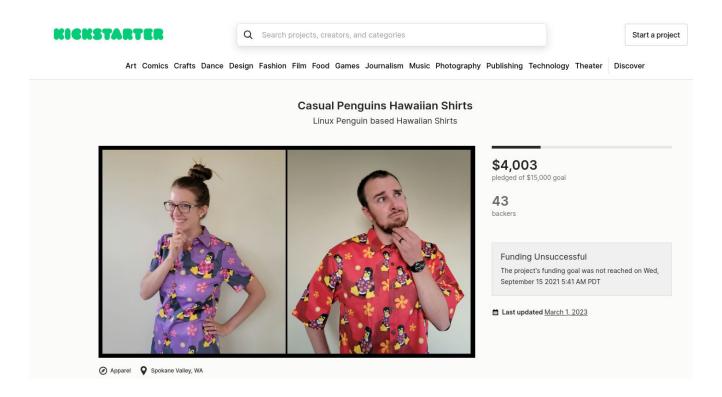


Pay Someone To Do It For You





Kickstarter



(Hold up red shirt then pink shirt)

Beyond Kickstarter

Buy red fabric in bulk

Buy a Surger

Fine tune pattern

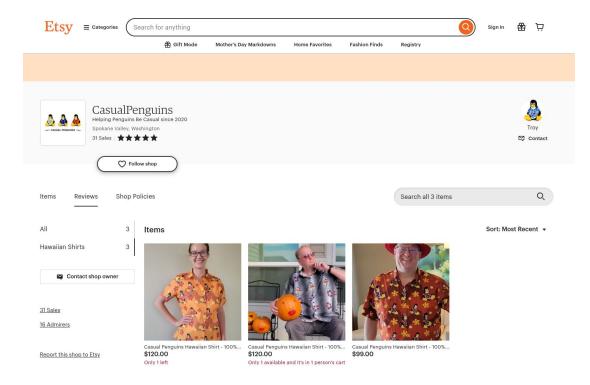
Print Pattern

Buy a better Sewing Machine

Practice sewing shirts until I feel comfortable selling them.

(Hold up blue shirt)





(Hold up red shirt then white shirt)

Conclusion

I've done my best to Open Source a shirt

- Open Sourced the designs
- Open Sourced the patterns
- Links to buy fabric



Question and **Answers** and Free Raffle

References

```
https://www.casualpenguins.com/
https://casualpenguins.etsy.com/
https://github.com/casualtux (My Designs)
https://freesewing.org/ (My Favorite Paterns)
https://smart-pattern.com.ua/en/ (Valentina)
https://seamly.io/ (Seamly)
https://www.clo3d.com/en/ (CLO)
```